# Reception counters







#### Mondrian

Stylish contemporary design with quality materials and fittings. Counter body in metallic grey with feature matt white panel and aluminium trim. Matt teak or white desk top, jade white stone hob and stainless steel kick plate. Available in left or right hand side.

- Flexibility in configuration
- Finished in gloss white or metallic grey 2 pack paint, double aluminium strips and stainless steel kick plate.

2100W x 950D x 1150H 2500W x 950D x 1150H 3200W x 950D x 1150H





# Circa

The Circa is the perfect solution for any office space and delivers an innovative design in high quality, modular pieces. No longer will you be restricted by inflexible design or difficult office space, Circa offers hundreds of shapes and size configurations.

- Finished in gloss white or metallic grey 2 pack paint, double aluminium strips and stainless steel kick plate.
- Matt white melamine desktop
- Counter hob in thick frosted safety glass.

3500W x 1750D x 1120H 805D bench





#### Element

Executive style designed to impress. Counter body in gloss white with feature gloss teak panel and aluminium strips. Curved design adds elegance and flair.

Matt teak desk top

- Jade white stone hob
- Stainless steel kick plate.

1800W x 1145D x 1150H 2200W x 1145D x 1150H





#### **AventoPlus**

Clean modern lines with style and functionality. Quality materials and fittings. Counter body in metallic grey with feature aluminium strips.

- Matt teak or white desk top
- Jade white stone hob



Metallic grey 2-pack

1800W x 950D x 1150H 2200W x 950D x 1150H

Gloss jade white 2-pack

1500W × 950D × 1150H 1800W × 950D × 1150H 2200W × 950D × 1150H



#### Avento

Clean modern lines with style and functionality. Quality materials and fittings. Counter body in either white or metallic grey with feature aluminium strips.

- Matt teak or white desk top
- Jade white stone hob



#### Metallic grey 2-pack | White stone hob


880W x 690D x 1150H Desk top 820H

1200W x 690D x 1150H Desk top 730H

#### Gloss jade white 2-pack | White stone hob

880W x 690D x 1150H Desk top 820H

1200W x 690D x 1150H Desk top 730H



# Stirling

Modern, simple reception counter available in white over beech, charcoal over white and white over casnan. Desk return and matching accessories available.

• Matt teak or white desk top



#### White + Charcoal or Beech + White

1500W x 840D x 1150H	
1800W x 840D x 1150H	
2100W x 840D x 1150H	

Casnan + White or Regal Walnut + Charcoal 1800W x 840D x 1150H

Marble charcoal melamine over Marble grey melamine

1800W x 840D x 1150H 2100W x 840D x 1150H



# Scope

Natural white all over with driftwood wrap around cowl with feature panel

- Adjustable feet for levelling
- Built-in 3 drawer under-desk pedestal
- Built in cpu and storage cupboard
- 2 X chrome metal cable entry covers with brush insulator
- E0 MDF core
- Five year warranty
- 2200mm W x 800mm D x 1150mm H

2200W x 800D x 1150H





#### **Marquis**

The modern Marquis counter combines white gloss veneer with Zebra veneer front columns.

- Features a built in 3 drawer pedestal and a CPU and storage cupboard, with Chrome cable entry covers on the work top.
- Counter shelf with chrome supports
- E0 MDF core
- Five year warranty

2400W x 835D x 1150H



#### Avante

The Avante counter sits perfectly in a modern Reception area, gloss white all over with a chrome trim on the front panel.

- Gloss white veneer all over
- Chrome trim detail
- 2 X chrome metal cable entry covers with brush insulators
- E0 mdf core
- Five year warranty
- 2400mm W x 848mm D x 1100mm H

2400W x 848D x 1100H




#### Vista

The simple design of the Vista works well in most small to medium size reception areas, finished in natural white with a black powder coated kick plate and metal perforated black cowl.

- Metal kick plate
- E0 rated melamine board
- Five year warranty
- 1800mm W x 800mm D x 1170mm H

1800W x 800D x 1170H



#### Connect

The Connect reception counter allows you to create your own Reception counter. The high and low units can be configured either side and add on additional units for larger desks.

- Finished in natural white with silver kick plate
- E0 Rated Melamine Board

# Mix and Match MOD1 and MOD2 to create your own look MOD1NW

Full Height Hob – Brushed Silver Kick Plate E0 Rated Melamine Board

1339W x 872D x 1160H



#### MOD2NW

1339mm W x 872mm D x 935mm H 12mm Tempered Glass Hob with chrome support poles

1339W x 872D x 935H



#### Ebb

The Ebb counters suits a larger reception area, with 3 pieces allowing a full heright unit at the front and a glass top corner unit and return fitting either side.

- Flexibility in configuration
- Glass feature
- E0 rated melamine board
- Traditional finish with beech melamine and a silver kick plate.

2400L × 1600W × 800D × 1160H



# **Evolve**

Popular single-fronted reception counter with the option of decorative melamine panels or clean, minimal facade.

- 455mm clearance under hob
- Desk height at 720mm high
- 25mm thick all over
- Straight hob top 300mm deep
- Chrome support tubes
- 2x cable holes in white tops
- 1x cable scallop in wild oak tops

#### S156

1554W x 645D x 1200H

1854W x 645D x 1200H

#### S186

1554W x 795D x 1200H 1854W x 795D x 1200H













# Summit

Popular single-fronted reception counter with the option of decorative melamine panels or clean, minimal facade.

- 345mm clearance under hob
- 18mm all over and 25mm desk top with 2x cable holes
- Straight hob top
- 2x decorative metal stripping to the front panel
- 1850 W x 775 d x 1100 h
- Optional return return work top is 900l x 600d, 345mm under hob, universal LH or RH

1800L x 775W + 1600D x 600D x 1100H




#### Flexilounge

Choose an instant lounge to suit your space with Flexi lounge. Create variable length runs along a wall, around corners, in the middle of a space or go back to back.

Go with one colour or mix and match charcoal and light blue modules.

Easy to install or reconfigure with no tools required and backed by a 5 year warranty.

**Island** 2755 W x 1880 D x 710 H **\$2,999.00** 



Single



**Triple seat back** 1830 W × 940 D × 710 H

#### Cardinal

2770 W x 1830 D x 710 H

Corner

Two seater lounge arm chair, makes a great impression in the reception area. Upholstered in light blue or charcoal ash fabric, with a sturdy black solid tube frame with rubber feet.

- Fabric Upholstery
- Black Powder Coat Solid Tube Frame
- Removable Back Cushion
- Rubber Button Feet
- 200kg weight rating
- Backed by a 5 year warranty.



**1 Seater** 755 W x 800 D x 880 H



**2 Seater** 1335 W x 800 D x 880 H

#### Venus

Elegant reception area three seater arm chair with button finish to black PU, easy clean upholstery.

- Button Finish
- Stainless Steel Frame
- SGS: EN12520 Certification
- Backed by a 5 year warranty.

**1 Seater** 870 W x 730 D x 750 H



**2 Seater** 1370 W x 730 D x 750 H





**3 Seater** 2010 W × 730 D × 750 H



Add a contemporary touch to your reception area with the Koosh. They are Australian made using Australian timber, Dunlop foams and Australian workmanship. Available in one, two and three seater configurations

Your choice of any fabric, leather, vinyl, healthcare treated and eco-friendly fabrics

- Available with or without arms
- Backed by a 5 year warranty.



3 Seater Koosh with Arms 2010 W  $\times$  730 D  $\times$  750 H

**2 Seater Koosh with Arms** 1520 W  $\times$  700 D  $\times$  800 H



820 W × 700 D × 800 H

# Your local commercial and office furniture specialisets



Updated April 2022

For more information call Newart on 4041 6061 or email sales@newartgroup.com.au



f in 165 English St, Cairns QLD 4870 | newartcf.com.au

DET 68449 SOA